
CONTRACTOR OF STATE O

NEW KING JAMES VERSION (NKJV)



THE SHALL

ACTS 27:1 - 28:10



Calvary Curriculum's LITTLE ONES CURRICULUM



Copyright © Calvary Curriculum. All rights reserved.


You may not, under any circumstances, sell, distribute, or commercially exploit the content or receive financial gain from these resources. Nor may you host it on any other website, transmit it, or store it on any type of electronic retrieval system without the prior written permission of Calvary Curriculum.

This curriculum may be printed/photocopied as many times as needed, for you or your classroom/church, as long as you adhere to the above paragraph.

Scripture taken from the New King James Version®. Copyright © 1982 by Thomas Nelson, Inc. Used by permission. All rights reserved.

> All Illustrations Copyright © Matt Baker All rights reserved.

Created by: Larry Enterline Written by: Rebekah Enterline Edited by: Barbie Enterline Layout & Design by: Matt Enterline







After Paul met Jesus, he became an apostle of the Lord Jesus. An apostle is someone whom Jesus sends out to tell others about Jesus.

- Do you remember how Paul met Jesus?
- Many people came to know Jesus because of Paul, but do you think that some people didn't like Paul?

One time, Paul was taken as a prisoner even though he had not done anything wrong.

- Where was Paul and the other prisoners and soldiers going? How were they getting to Rome? (By sailing on a ship)
- What happened as they sailed on the water? (There was a bad storm Acts 27)
- Were the people on the boat in danger?
- The storm was so bad...what could they not even see in the sky? Did they have hope that they would be saved out of the storm? (Acts 27:20)
- Who came to Paul in the night? What did the angel tell Paul? (Acts 27:23-24)

There were 276 people on the ship and everybody was saved...just like God said.

- The boat was broken up, but where were the people now? (Acts 28:1)
- How did the people on Malta treat the soldiers and prisoners who had shipwrecked onto the island?
- As they were building a fire, what came out and bit Paul's hand?
- What did Paul do with the viper? Did Paul get hurt from the viper bite? What did the people think?

There was a man on the island named Publius and his father was sick.

- What did Paul do for Publius' father? Who else did they bring to Paul to be healed?
- Did God use a bad storm and a scary shipwreck to help the people on Malta get to know God better...because Paul was there?

<u>SIMPLE TRUTHS:</u>

During Paul's life, he told many people about Jesus and how they could be saved from sin.

- Can we be like Paul and tell others about Jesus too?
- It wasn't always easy for Paul, but did he keep obeying God? Should we obey God also?

Sometimes life is scary like a storm; we don't always like it or understand what's going on.

- If we love God, can we always trust Him that He will be with us and take care of us?
- Can Jesus make good things happen from scary or sad things, just like He did in this story?
- Let's thank Jesus for loving us so much and for always being with us.

AND REMEMBER...

God makes all things work together for good for those who love God.

MEMORY VERSE:

"For there stood by me this night an angel of the God to whom I belong and whom I serve..." Acts 27:23



ACTS 27:1 - 28:10

KEY WORDS FROM BIBLE STORY

PAUL SHIPWRECK STORM MALTA ANGEL HEALED

FIND THE KEY WORDS IN THE WORDSEARCH. THE FIRST LETTER OF EACH KEY WORD IS BOLDED IN WORDSEARCH.

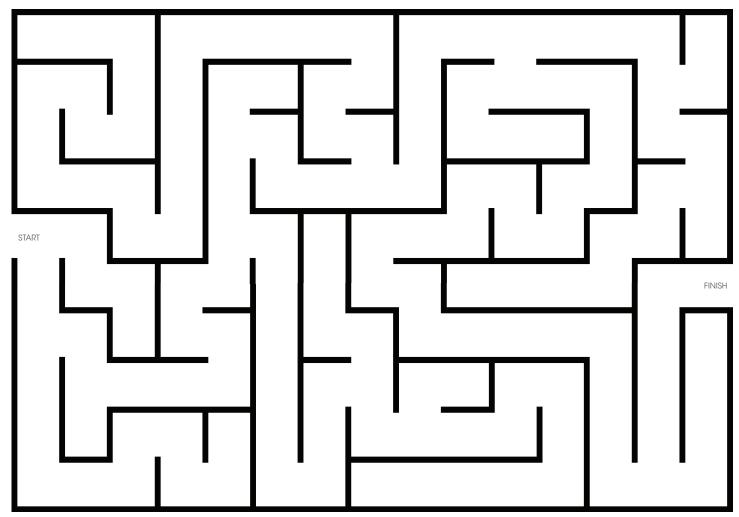
M	В	A	S	Τ	0	R	M	P
R	A	N	G	\mathbf{E}	L	S	H	Ι
F	K	M	A	L	Т	A	P	K
R	M	M	R	Z	L	B	D	J
S	Η	Ι	P	W	R	\mathbf{E}	C	K
Y	P	L	H	\mathbf{E}	A	\mathbf{L}	Ε	D
G	A	N	A	N	F	F	P	R
G	U	P	0	J	0	J	A	Ι
Q	\mathbf{L}	0	Η	D	W	Ι	L	0



ACTS 27:1 - 28:10


FILL IN THE BLANK

"For there stood by me this night an _____ of the God to whom I belong and whom I serve..." Acts 27:23



Copyright © Calvary Curriculum

TESTIFICES TO THE TIME TO THE TESTIFICES





Copyright © Calvary Curriculum & Matt Baker

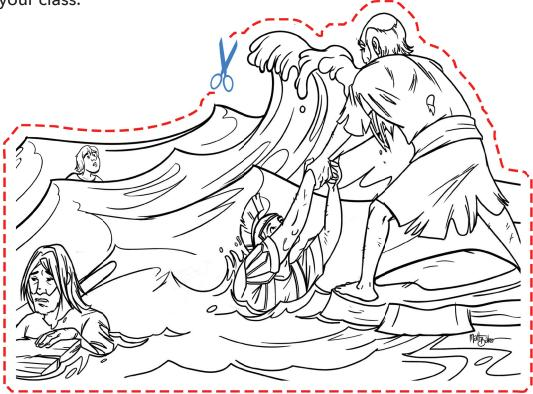


WHAT YOU WILL NEED:

- Scissors
- Tape OR Glue

BEFORE CLASS INSTRUCTIONS:

 After making your copies, use scissors to cut out the necessary amount of the craft figures needed for your class.



DURING CLASS INSTRUCTIONS:

1. During class, help children tape OR glue the craft figures on the page. Use coloring picture for placement reference.



